


Home Reading Scheme BINGO! Mission

This is the first step to improving your English on the BINGO! Mission.

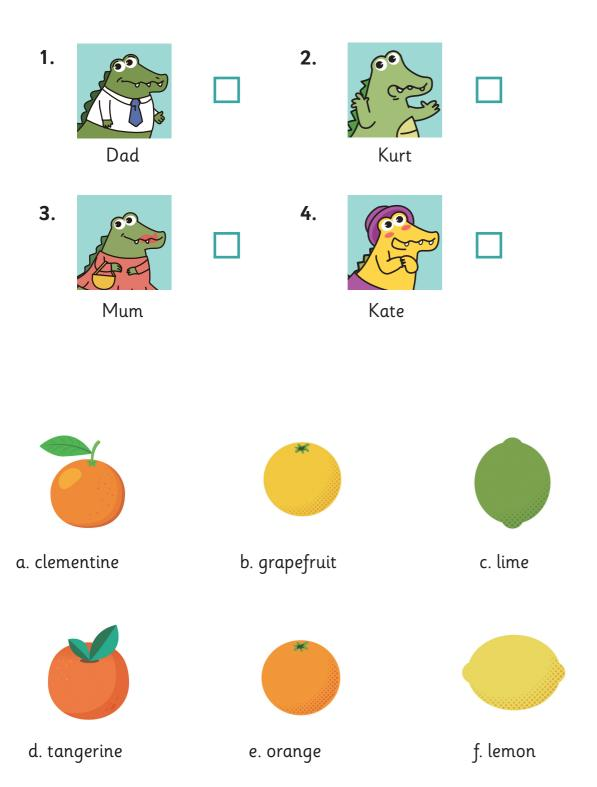
Answer the questions on the following pages. For Q1 and Q2, you need to scan the QR codes to hear the audio.

Have fun learning English with BINGO!





Q1. Scan the QR code. Listen to the dialogues and match each crocodile to the fruit they want.

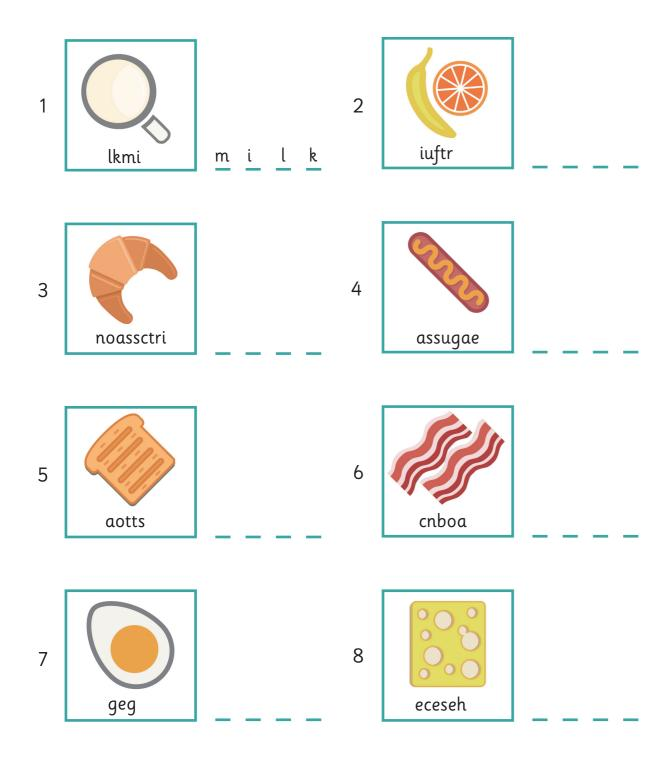




Q2. Scan the QR code. Listen and tick (√) the correct box.

1. Where was Hello Kitty born?	
a. Japan	
b. England	
c. Ireland	
2. What is her sister's name?	
a. Mimmy	
b. Twin Star	
c. Maru	
3. Who is Daniel?	
a. Her brother	
b. Her sister's friend	
c. Her boyfriend	

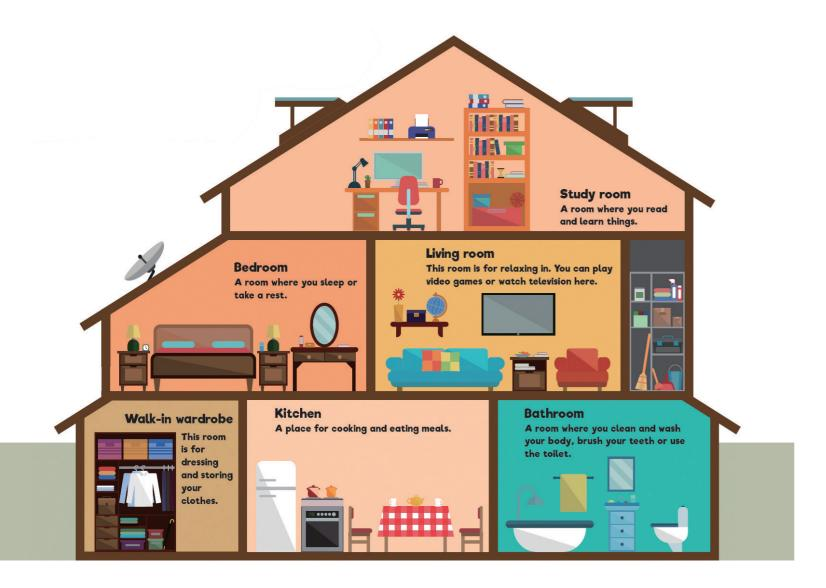
Q3. Look at the pictures. Look at the letters. Write the words. The first one has been done for you.



Q4. Look and read. Put a tick (√) or a cross (×) in the box. The first one has been done for you.

1.	This is a crab.	V
2.	This is a lobster.	
3.	These are shrimps.	
4.	This is a jellyfish.	
5.	These are crayfish.	
6.	These are shrimp tempura.	
7.	These are tuna sushi.	
8.	This is an octopus.	

Q5. Look and read. Write 'yes' or 'no'.




1.	There is a mirror in the bedroom.	
2.	In the bathroom, the towel is under the bathtub.	
3.	In the kitchen, the teapot is next to the table.	
4.	In the living room, the television is on the wall.	
5.	In the study room, there is one bookcase.	
6.	In the walk-in wardrobe, you can store your food here.	

Q6. look at the words and pictures below. Write the correct word on the blank lines.
















1.	You need to bring things to school. First,	put them inside your	
2.	You need a	_ to write on paper.	
3.	You need a	to draw a straight	line.
4.	If you make a mistake, you use a		to erase
	the mistake.		
5.	At school, your teacher will give you		to
	cut paper.		
6.	Your teacher will also give you		to stick
	the paper together.		

Q7. Look at the pictures and read the questions. Write one-word answers.



What is the animal?
Where is he?
What colour is his school bag?
It is



4. Where is he sitting? In a5. What animal is below? A



6. What is the mummy holding?A7. What is open?The



8. What is the mummy doing? She is9. What colour is her dress?

8. Draw lines to match the words to the pictures.

